

COMFORT & SCENT CONTROL TAKEN TO A HIGHER LEVEL

www.oakridgehuntingblinds.com





DELIVERY & INSTALLATION



We offer delivery and installation directly to your site. Site accessibility is your responsibility. It take us less than one hour to install a blind; that means we're in and out quickly with minimal disturbance of deer habitat.

How much is your time worth?

Even though our kits are really simple to assemble, it still takes extra time away from you. By the time you figure out which tools are needed and where all the pieces go — we would have it assembled and be heading home. How much is peace of mind worth? You can go to sleep knowing everything is put together properly and all the braces put in correct places.







CUSTOMIZE YOUR BLIND

(UPGRADE OPTIONS)

Bow Windows

The vertical windows 14"x34" are perfect for those hunting using a vertical bow, while still being very accommodating to those who hunt with a crossbow or qun.



Corner Windows

These12"x12" windows help eliminate blind-spots and provide 360° degree access for viewing or filming. These windows do not open for shooting.



BlackOut Soundproofing

Black soundproofing board on all interior walls, insulated padding under floor carpet, and carpeted shelves provide enhanced sound protection as well as a BlackOut interior to hide your movements.



Clear insulated window for optimal viewing in low-light conditions. Insulated Thermopane windows do not fog up no matter what the temperature difference is from inside to outside — so go ahead and crank up your heater.



Thermopane Windows

Upgrade standard single pane windows to double pane, insulated Thermopane. These windows will not fog up. Corner and transom windows also available in Thermopane.



This option allows easy entry into an elevated blind for those that prefer stairs rather than ladders. The porches are available in 3' or 5'.










LOW-LIGHT VISIBILITY

The addition of non-tinted transom windows provides superior visibility during low-light situations. The insulated Thermopane will not fog up, regardless of temperature differences. 20"W x 9"H





TROPHY TRAILER (5' X 8')



Trailer Blinds are a great option for quickly moving in on your target buck. Street legal with lights allows you to tow blind to your property and within 30 seconds have it set up and ready to hunt. 2 models to choose from, standard or deluxe.



Standard Model

- · 5x8 Street Legal Trailer with Lights
- · 4 Stabilizer Jacks
- · 6 Stealthslider Tinted Windows 28"W x 16"H
- · Lockable Door
- · Mesh Ramp
- · Carpet Floor
- · Insulated Ceiling



Deluxe Model

- · All the features of a standard model plus:
- · Blackout Soundproof Package
- · 24" Shooting Table/Bench
- · Hinged Window Guard for Towing
- · Rubber Treads on Ramp
- · 3 Bow Windows in Back End 14"W x 34"H



GROUND BLINDS

Feeding patterns for deer and turkey can change quickly, portable Ground Blinds give you the ability to change with them. These blinds are built on skids which allow you to tow them to the ideal location. These blinds are also easily modified to allow wheelchair accessibility.



THE "FULL DRAW" (5'X5')



THE "GRAND VIEW"



THE "MEGA BUCK" (6'X10')



THE "PENTHOUSE" (6'X6')
Shown with optional bow windows & corner windows.

Standard

- · Side-door Entry
- · On Skids
- · Natural Interior
- · Carpet Floor
- · StealthSlider, Tinted Windows
- · Lockable Door with Key
- · Insulated Ceiling


Options

- · Blackout Soundproofing
- · Wheelchair Ramp with 36" Door
- · Corner Windows (N/A on Grand View)
- ·Thermopane Anti-fog Windows

Delivery & Installation Available

See Dealer for Details

THE PENTHOUSE (6' X 6')



The Penthouse - Our Best Selling Blind

The Penthouse is great for 1-3 people with room for lots of gear. Windows are split in the middle and slide sideways in either direction to create an opening only as large as needed to shoot through. Window size is 30" wide and 22" high. Interior height is 6' 6".


Standard

- ·Trap-Door Entry
- · Insulated Ceiling
- · Natural Interior
- · Carpet Floor

- · Blackout Soundproofing
- · Porch & Steps with Railing
- · Elevate 7', 10', or 12' High
- · Corner Windows
- $\cdot Thermopane\ Anti-fog\ Windows$
- ·Transom Windows

MOST POPULAR UPGRADES






Eliminate troublesome blind spots by adding corner windows and transom windows. For viewing only, windows do not open.



Add a Standard Porch with stairway for easy entry to your blind. "Mega 5' Porch" also available.

THE MEGA BUCK (6' X 10')



The Mega Buck features a massive floor plan for you and all your friends. With 6 full-size sliding windows you will be able to watch all the action from the comfort of your own palace. Windows are 30" wide and 22" high. Interior hight is 6' 6".

Standard

- ·Trap-Door Entry
- · Insulated Ceiling
- · Natural Interior
- · Carpet Floor

- · Blackout Soundproofing
- · Porch & Steps with Railing
- · Elevate 7', 10', or 12' High
- · Corner Windows
- ·Thermopane Anti-fog Windows
- ·Transom Windows

MOST POPULAR UPGRADES





Porches are available on ALL blinds.

THE GRAND VIEW (6' X 6') HEXAGON



The Grand View models are great for one or two people. The floor plan is similar to 6x6 without corners. No blind spots, 360° viewing. These windows slide upward on our StealthSlider window system. Windows are 28" wide x 16" high.

Standard

- ·Trap-Door Entry
- · Insulated Ceiling
- · Natural Interior
- · Carpet Floor

- · Blackout Soundproofing
- · Porch & Steps with Railing
- · Elevate 7', 10', or 12' High
- · Bow Windows with Corner Windows
- ·Thermopane Anti-fog Windows

THE GRAND VIEW XL (6' X 8') OCTAGON



The Grand View XL similar to the Grand View with a massive floor plan to accommodate multiple hunters with ease. 360* shooting windows all around. These tinted windows slide up and down on our Steath Slider track. 6 windows are 28" wide and 16" high. 2 windows in center are 13"wide and 16" high.

Standard

- ·Trap-Door Entry
- · Insulated Ceiling
- · Natural Interior
- · Carpet Floor

- Blackout SoundproofingPorch & Steps with Railing
- · Elevate 7', 10', or 12' High
- · Bow Windows with Corner Windows
- ·Thermopane Anti-fog Windows

THE FULL DRAW (5' X 5')



The Full Draw is great for hunting by yourself! It also works for two hunters with minimal comfort sacrifice. The advantages of a smaller blind is better visibility with less movement. Trap door entry is standard on this blind, which means four full windows. Windows are split in middle and slide sideways in either direction to create an opening only as large as needed to shoot through. These windows are 25" wide and 22" high. Blind interior height is 6'6" (shown with optional corner windows).


Standard


- ·Trap-Door Entry
- · Insulated Ceiling
- · Natural Interior
- · Carpet Floor

- · Blackout Soundproofing
- Porch & Steps with Railing
- · Elevate 7', 10', or 12' High
- · Corner Windows
- ·Thermopane Anti-fog Windows
- ·Transom Windows

GRAVITY FEEDER







COMFORT & SCENT CONTROL TAKEN TO A HIGHER LEVEL



Distributed by: